

DISCOVER YOUR COLOUR GRADIENCE COLOUR PALETTE This booklet will help you to discover the perfect colour palette for the GOLDEN HOUR GLOW trend, as well as as the best products to use. See below.

Enabling you to create personalised Colour Gradience services for your clientele.

# 



Choose the right BLONDOR product to achieve the best lightening for your clients hair.



### 02. KOLESTON PERFECT

Is your client looking for grey coverage, vibrancy and colour saturation? then Koleston Perfect is for you!

# 03. Shinefinity

If your client looking for a sheer colour result, zero lift of their natural hair and zero damage to the lengths and ends? if yes then SHINEFINTY is for you!





## 04. ICONIC DUO

Not your obvious pairing.... well it should be. Combine saturation, intensity and coverage on the root area, paired with a sheer zero damage colour result on the lengths and ends.

### THE COLOUR PALETTE

OLDEN GLOW

The palette is inspired by the time shortly after sunrise or just before sunset, when the daylight is warmer and softer. Nature's soft lighting makes your skin look dewy and sun kissed.

With major trend forecasting agencies all announcing warm shades as the "colour of the year", tones of gold, peach, bronze and hints of pink have never been more relevant.

#### COLOUR TIP

Adding a hint of rose / blush will make the palette suitable for even cooler skin tones.

### **GOLDEN HOUR** AROUND THE WORLD

#### BECAUSE NO SUNSET IS EVER THE SAME















"The good fortune of living in a city like Rome has always granted me the opportunity to see the infinite variation of its sunset colours intersect moving from purples to yellows giving way to purple reds and cobalt blues In a concert of infinite vibrations"



Roots: 55/66 + 4% Mid: 66/46 + 4% Face Frame: 8/43 + 4% Tips: 9/3 10g + 0/30 + 4%



CREATED BY Vincenzo Panico @vickyhairfusion Wella Professionals Style Director ITALY





"Inspired by the colours of the Oslo sunset, the enchanting allure of auburn tones captures the nuances of light and shadow of a warm and embracing sunset."

Roots: Koleston Perfect 7/05 + 4% Lengths: Koleston Perfect 9/05 + 8/43 + 4% Face frame: Shinefinity 09/3 + Rosé booster

CREATED BY Alessandro Galetti @Alessandrogaletti\_hrs Wella Professionals Style Director ITALY







CREATED BY Alisa van Vaalen @kleurkamer Wella Passionista Netherlands

















**Tease lights:** BlondorPlex 6 vol **Roots:** Shinefinity 07/3 + 00/56 **Ends:** 010/36 + 00/56

CREATED BY Enrique Lamboy @kique\_stylist

Wella Passionista USA







Deep Copper: 30g 07/34 + 10g 09/3



Roots: Koleston Perfect 7/05 SHINEFINITY Lengths: 20g 07/59 + 5g 08/34 Ends: 10g 07/59 + 5g 08/34 + 10g 09/65 Underneath: 07/59 + 08/34





"Drawing inspiration from the warm hues and gradient transitions observed during these breathtaking sunsets, I carefully formulated a hair colour that captures the essence of Nordic evenings."

Roots: Koleston Perfect 30g 7/05 with 5g 5/05 Lengths: Shinefinity 07/34 (20g) + 07/59 (10g) Ends: 09/65 + 08/34






SHINEFINITY **Root stretch:** 15g 09/65 + 15g 09/36 + 15g 08/34 Mid Section: 7.5g 09/36 + 5g 08/34 + 47.5g 00/00 Ends: 10g 09/65 + 10g 09/36 + 10g 08/34



Wella Passionista AUS

Lightening: Blondor + 4% CREATIVE TONES Color Touch 8/34 + 1.9% Koleston Perfect 9/05 + 1.9% Shinefinity 00/56







CREATED BY Cristina Rodriguez @Cristinarodigues\_missme Wella Passionista Portugal







Blondor Soft Blonde with WellaPLEX 6% Color Touch Darker Shade: 7/43 + 1.9% Lighter Shade: 10/34 + 1.9%















CREATED BY Javier Vila @javiervila\_ Wella Passionista Spain





## KOLESTON PERFECT UP TO 100% GREY COVERAGE IN ONE TUBE SHADE COLLECTIONS



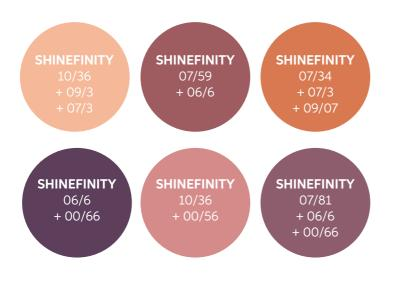
# JORDANNA COBELLAS FAVOURITE MIXTURES

### APRICOT CRUSH





#### SUMMER ROMANCE SUNSET





# JORDANNA'S FAVOURITE MIXTURES

#### TERRACOTTA ROSE





### GOLDEN HOUR GLOW



